

GOVERNMENT OF KARNATAKA

DEPARTMENT OF HEALTH & FAMILY WELFARE

COVID-19

MEDIA BULLETIN

DATE: 02.02.2023

The first case of Corona Virus infection, which has caused a pandemic resulting in catastrophic health implications and human miseries throughout the globe, was detected in state on 08.03.2020. It was a case of international traveler returning to Bengaluru Urban.

A robust surveillance system with elaborate contingency plan is in place for limiting the spread of the disease.

In the fight against COVID-19 pandemic an effective intervention in the form of COVID vaccination has been implemented in Karnataka since January 16th 2021 as per Government of India operational guidelines.

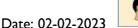
The state is addressing the ongoing challenge of COVID 19 through the 5 pillars of Management i.e., "Test- Track- Treat- Vaccinate and Adherence to COVID Appropriate Behaviour".

1	Today's Discharges	23
2	Total Discharges	4032523
3	Today's Tests Conducted	6589
4	Total Tests Conducted	70025552
5	New Cases Reported Today (01.02.2023, 00:00 to 23:59)	23
6	Total Active Cases	133
7	Today's Deaths Reported	0
8	Total Covid Deaths	40267
9	Total Positive Cases	4072965
10	Positivity Rate for the day (01.02.2023, 00:00 to 23:59)	0.34%
11	Weekly Total Positivity Rate [#]	0.39%
12	Case Fatality Rate (CFR) for the day (01.02.2023, 00:00 to 23:59)	0.00
13	Weekly Case Fatality Rate [#]	0.00

From 27-01-2023 to 02-02-2023

		CUMUL	ATIVE					
SI. No	Intl Airport	No of Intl flights	No of passengers	Passenger tested	Result Recived	Positive Reports	Positive (Feb - 2023)	Positive since 2020
1	Bengaluru	30	5025	121	127	1	01	3612
2	Managaluru	5	698	16	0	0	0	678

	Particulars	Cumulative
Α	Total Passengers screened at Air ports	2321153
В	Total Passengers tested at Airports	72046













COVID-19 Vaccination coverage report as on 02.02.2023 (3:30 PM) Source: CoWIN Portal district wise report								
	Day 747 (till 3:30 PM)	Cumulative (16.01.2021 to 02.02.2023)						
Achievement of HCW 1st dose	0	766648						
Achievement of HCW 2nd dose	1	767105						
Achievement of HCW Precaution Dose	153	543835						
Achievement of FLW 1st dose	0	946402						
Achievement of FLW 2nd dose	1	949568						
Achievement of FLW Precaution Dose	100	609848						
Achievement of 12-14 years 1st dose	0	2325041						
Achievement of 12-14 years 2nd dose	9	2150414						
Achievement of 15-17 years 1st dose	1	2816350						
Achievement of 15-17 years 2nd dose	1	2719748						
Achievement of 18-44 years 1st dose	71	29395555						
Achievement of 18-44 years 2nd dose	287	29571353						
Achievement of 44-59yrs 1st dose	9	11601112						
Achievement of 44-59yrs 2nd dose	58	11775560						
Achievement of above 60 years 1st dose	5	7321461						
Achievement of above 60 years 2nd dose	16	7450324						
Achievement of 18+ years Precaution Dose	5715	6665528						
Achievement of 60+ years Precaution Dose	832	3704292						
Achievement of > 45 years 1st dose	14	18922573						
Achievement of > 45 years 2nd dose	74	19225884						
Total 1st dose administered	86	55172569						
Total 2nd dose administered	373	55384072						
Total Precaution Doses administered	6800	11523503						
Total Achievement	7259	122080144						
Severe AEFIs	0	2						
Serious AEFIs	0	23						

LABORATORY DATA

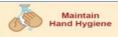
Test done details -01-02-2023							
Rapid Antigen Detection Test	RT PCR & Other methods	Total Test					
2287	4302	6589					
99215	195789	295004					
3165442	9977684	13143126					
6954678	35436679	42391357					
3726803	10469262	14196065					
13946138	56079414	70025552					
	Detection Test 2287 99215 3165442 6954678 3726803	Detection Test methods 2287 4302 99215 195789 3165442 9977684 6954678 35436679 3726803 10469262					

	Genome Sequencing COVID -19 Variants identified till date.								
SI.	VoC/VoI	March 2021- Dec-2021		Jan-2022- Dec-2022		Jan-23		Grand Total	
No.		VOC reported	% contribution	VOC reported	% contributio	VOC reported	% contribution	VOC reported	% contribution
1	Alpha	156	3.50%	-	-	-		156	0.80%
2	Beta	8	0.20%	-	-	-		8	0.04%
3	Delta & its Sublineages	4027	90.70%	599	4.02%			4626	23.76%
4	Others (ETA/kappa/ pango)	184	4.10%	961	6.45%	77	53.47%	1222	6.27%
5	Omicron of Which	66	1.50%	13319	89.50%	67	46.52%	13452	69.11%
5a	BA 1.1.529	62	93.90.%	1809	13.58%	2	2.98%	1873	13.92%
5b	BA1	4	6.10%	132	0.99%			136	1.01%
5c	BA2	-		9804	74.53%	5	7.46%	9909	73.66%
5d	BA3	-	-	19	0.14%			19	0.14%
5e	BA4	ı	-	102	0.76%	0		102	0.75%
5F	BA5	-	-	1132	8.49%		<u> </u>	1132	8.41%
	(i) XBB			221	1.65%	60	89.55%	221	1.61%
	Total	4441		14879		144		19464	

^{*}Data received from SSU.









Programmatic Updates

Mental Health Counselling Data (held on 01.02.2023)

No of patients counselled	Cumulative No of patients counselled
16	2807758

1	Karnataka has operationalised State Control Room & District Control Room for real time monitoring, address COWIN portal issues, AEFI queries and media scanning.
02	"Corona Watch" Mobile AP-P- can be downloaded from https://covid19.karnataka.gov. in In this app you can see
	the spots visited by Positive Patients up to 14 days Prior to testing Positive. Also, it shows the nearest First
	Respondent Hospitals and Helpline numbers.
03	During the COVID-19 lockdown period, for assisting public on fever, cold, cough & respiratory Problems
	a unique helpline Number 14410 called "Apthamitra" has been started by Government of Karnataka. 210 lines
	have been reserved for receiving calls of COVID-19.
04	To know the Result of the Covid test using SRF ID, please followthe link-
	https://www.covidwar.karnataka.gov.in/service1

Appeal to Public: Any individual who has been in personal contact with COVID-19 infected person must remain in Home Isolation irrespective of having any symptoms or not. Also, should self-notify if symptomatic to nearest Government Hospital or free call "Aptamitra" Helpline 14410. Follow COVID appropriate behavior such as maintain personal hygiene, wear mask covering both nose and mouth, use tissue paper/handkerchief while coughing or sneezing, frequently wash hands with soap and water or use hand sanitizer, maintain social distance and avoid attending mass social gatherings etc.,

Help us to Help you←------>Stay Home, Be Safe
Let us fight COVID-19 together

All the Guidelines and Advisories are available at State Health and Family Welfare Department Website:

https://karunadu.karnataka.gov.in/hfw/kannada/Pages/covid-19.aspx

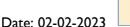
Govt. of Karnataka Official COVID-19 Information Website:

http://covid19.karnataka.gov.in

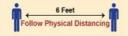
Date: 02-02-2023

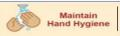
COVID-19 Vaccination Program Information:

District wise COVID-19 vaccination coverage Cumulative till 02.02.2023, 3:30 PM (Source: District wise coverage in CoWIN Portal) Achievement of 12-14 Achievement of 15-17 Achievement Front Line Worker District Achievement Health Care Worker Achievement of 45+ years Total Achievement of 60+ years Total Doses 1st Dose 1st Dose 2nd Dose BBMP Belagavi Mysore Bellary Tumkur Kalaburgi Vijayapura Dakshina Kannada Dharwad Hassan Mandya Bagalkot Raichur Bangalore Urban Chitradurga Shimoga Bidar Davanagere Kolar H Haveri Koppa Uttar Kannada Udupi Chikkaballapur Yaddir Bangalore Rural Ramanagara Chikamagalu Gadaq Chamarajanaga Kodagu Total











	Districtwise Abstract of COVID-19								
SI. No	District Name	Today's Positives	Total Positives	Today's Discharges	Total Discharges	Total Active Cases	Today's Reported Covid Deaths	Total Covid Deaths	Death due to Non-Covid reasons
1	Bagalakote	0	41209	0	40840	0	0	369	0
2	Ballari	0	117395	0	115606	0	0	1787	2
3	Belagavi	0	101831	0	100823	0	0	1006	2
4	Bengaluru Rural	0	80385	1	79472	1	0	912	0
5	Bengaluru urban	20	1877524	19	1860423	110	0	16990	1
6	Bidar	0	30057	0	29633	0	0	420	4
7	Chamarajanagara	0	44381	0	43842	0	0	528	11
8	Chikkaballapura	0	56175	0	55712	0	0	462	1
9	Chikkamagaluru	0	58084	0	57677	0	0	407	0
10	Chitradurga	0	46601	0	46359	0	0	242	0
11	Dakshina Kannada	1	137196	0	135333	1	0	1852	10
12	Davanagere	0	58180	1	57552	0	0	628	0
13	Dharwada	0	86394	1	84978	0	0	1409	7
14	Gadag	0	30698	0	30359	0	0	339	0
15	Hassana	0	145833	0	144520	2	0	1309	2
16	Haveri	0	27228	0	26554	0	0	674	0
17	Kalaburagi	0	77653	0	76762	0	0	891	0
18	Kodagu	1	50872	0	50513	4	0	354	1
19	Kolara	0	64222	0	63552	3	0	667	0
20	Koppala	0	41591	0	41046	0	0	545	0
21	Mandya	1	102455	0	101741	2	0	712	0
22	Mysuru	0	233999	0	231424	2	0	2573	0
23	Raichuru	0	46327	0	45957	1	0	369	0
24	Ramanagara	0	31326	0	30977	0	0	349	0
25	Shivamogga	0	84678	0	83525	7	0	1145	1
26	Tumakuru	0	160878	1	159655	0	0	1223	0
27	Udupi	0	96457	0	95907	0	0	550	0
28	Uttara Kannada	0	72042	0	71223	0	0	819	0
29	Vijayapura	0	41233	0	40711	0	0	522	0
30	Yadagiri	0	30025	0	29814	0	0	211	0
31	Others*	0	36	0	33	0	0	3	0
	Total	23	4072965	23	4032523	133	0	40267	42













Annexure – I

	Today's Discharges					
Sl.No	District Name	Total	Patient Number*			
1	Bagalakote	0	0			
2	Ballari	0	0			
3	Belagavi	0	0			
4	Bengaluru Rural	1	4129119			
5	Bengaluru Urban	19	4129193 4129248 4129250 4129256 4129258 4129259 4129262 4129264 4129267 4129268 4129270 4129271 4129272 4129240 4129242 4129243 4129244 4129246 4129247			
6	Bidar	0	0			
7	Chamarajanagara	0	0			
8	Chikkaballapura	0	0			
9	Chikkamagaluru	0	0			
10	Chitradurga	0	0			
11	DakshinaKannada	0	0			
12	Davanagere	1	4129215			
13	Dharwada	1	4129068			
14	Gadag	0	0			
15	Hassana	0	0			
16	Haveri	0	0			
17	Kalaburagi	0	0			
18	Kodagu	0	0			
19	Kolara	0	0			
20	Koppala	0	0			
21	Mandya	0	0			
22	Mysuru	0	0			
23	Raichuru	0	0			
24	Ramanagara	0	0			
25	Shivamogga	0				
26	Tumakuru	1	4129191			
27	Udupi	0	0			
28	Uttara Kannada	0	0			
29	Vijayapura	0	0			
30	Yadagiri	0	0			
	Total	23				

^{*} Patient numbers are State P Code

Annexure – 2

Date: 02-02-2023

No COVID-19 Death reported today.



